



### **TECNOPRENE®**

Polypropylene, homopolymer, 30% glass fiber reinforced, chemically coupled, high impact resistance

-															
ъ	r	$\cap$	a	ш	റ	1	n	١t	$\cap$	rr	n	2	tı	Or	٦.

Resin Identification	PP-GF30	ISO 1043
Part Marking Code	>PP-GF30<	ISO 11469

### Rheological properties

Melt mass-flow rate	2.8 g/10min	ISO 1133
Melt mass-flow rate, Temperature	230 °C	
Melt mass-flow rate, Load	2.16 kg	
Moulding shrinkage, parallel	0.3 %	ISO 294-4, 2577
Moulding shrinkage range, parallel	0.2 - 0.4 %	ISO 294-4, 2577
Moulding shrinkage, normal	0.8 %	ISO 294-4, 2577
Moulding shrinkage range, normal	0.6 - 0.9 %	ISO 294-4, 2577

### Typical mechanical properties

Tensile modulus	6700	MPa	ISO 527-1/-2
Tensile stress at break, 5mm/min	90	MPa	ISO 527-1/-2
Tensile strain at break, 5mm/min	3.5	%	ISO 527-1/-2
Flexural modulus	6200	MPa	ISO 178
Flexural strength	140	MPa	ISO 178
Charpy impact strength, 23°C	55	kJ/m <sup>2</sup>	ISO 179/1eU
Charpy notched impact strength, 23°C	12	kJ/m <sup>2</sup>	ISO 179/1eA
Poisson's ratio	0.35 <sup>[C]</sup>		

[C]: Calculated

### Thermal properties

Temperature of deflection under load, 1.8 MPa 1	147 °C	ISO 75-1/-2
-------------------------------------------------	--------	-------------

### Flammability

Burning Behav. at 1.5mm nom. thickn.	HB class	IEC 60695-11-10
Burning Behav. at thickness h	HB class	IEC 60695-11-10
Thickness tested	3.2 mm	IEC 60695-11-10
FMVSS Class	В	ISO 3795 (FMVSS 302)
Burning rate, Thickness 1 mm	64.3 mm/min	ISO 3795 (FMVSS 302)

### **Electrical properties**

Comparative tracking index	400	IEC 60112
Comparative tracking index, 100 drops	350	IEC 60112

### Physical/Other properties

Density	1130 kg/m³	ISO 1183
DELISITA	1130 KU/III	100 1100

Printed: 2025-05-30 Page: 1 of 10

Revised: 2025-04-21 Source: Celanese Materials Database





### **TECNOPRENE®**

#### **VDA Properties**

Thermal desorption analysis of organic emissions 29.6  $\mu g/g$  VDA 278 Odour 2.5 class VDA 270 Fogging, G-value (condensate) 0.29<sup>[1]</sup> mg ISO 6452

[1]: test standard = DIN 75201 method B, @100°C

Injection

Ejection temperature 114 °C

Characteristics

Processing Injection Moulding

Additional information

Processing Notes Storage

This product should be stored in a covered facility and kept away from moisture

and heat.

**Automotive** 

OEM STANDARD ADDITIONAL INFORMATION

BoschN28 BN09-GF008NaturalBoschN28 BN09-GF008Black

General Motors GMW16607P-PP-GF30

Mercedes-Benz DBL5416

Stellantis B62 0300 / 61/210M+/215E+/C1B 01994\_10\_00282

Printed: 2025-05-30 Page: 2 of 10

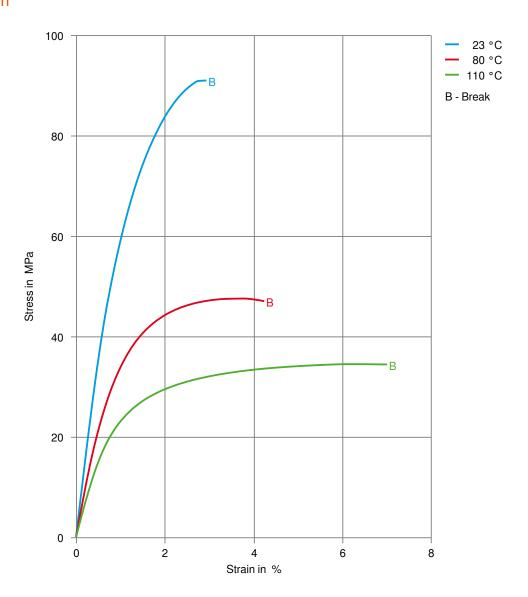
Revised: 2025-04-21 Source: Celanese Materials Database





### **TECNOPRENE®**

#### Stress-strain



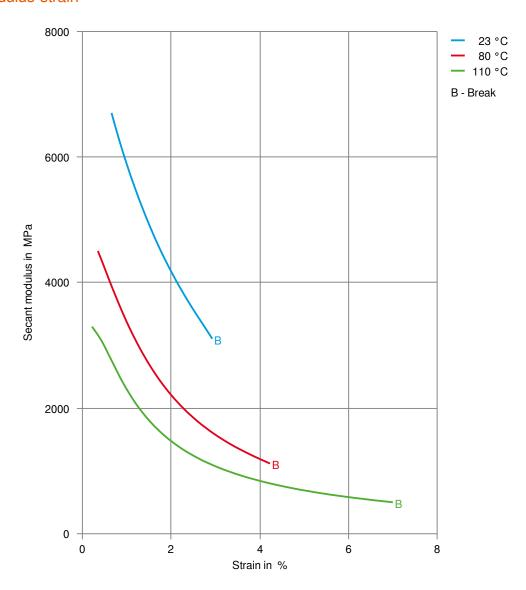
Printed: 2025-05-30 Page: 3 of 10





### **TECNOPRENE®**

### Secant modulus-strain



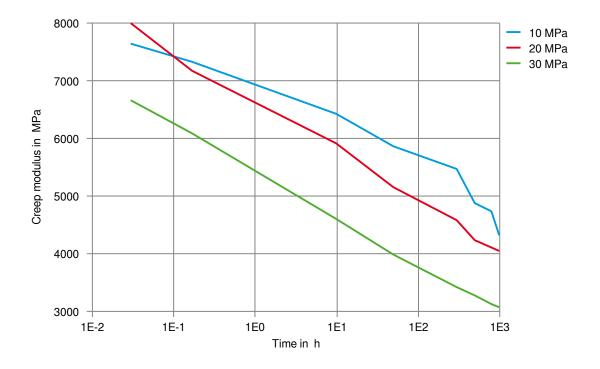
Printed: 2025-05-30 Page: 4 of 10





**TECNOPRENE®** 

Creep modulus-time 23°C



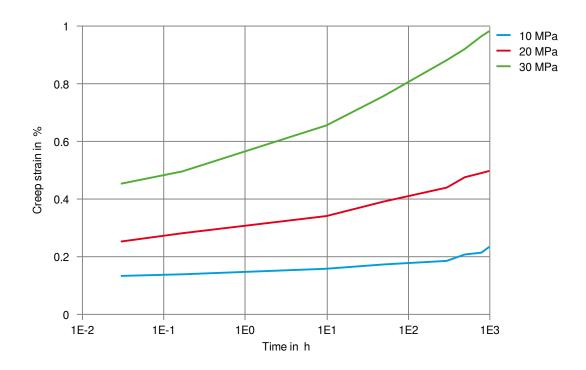
Printed: 2025-05-30 Page: 5 of 10





**TECNOPRENE®** 

Creep strain-time 23°C



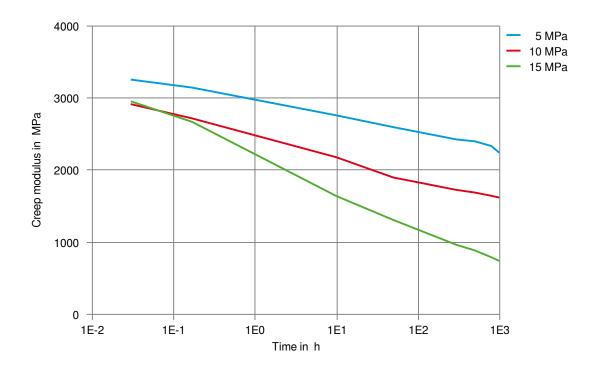
Printed: 2025-05-30 Page: 6 of 10





**TECNOPRENE®** 

Creep modulus-time 90°C



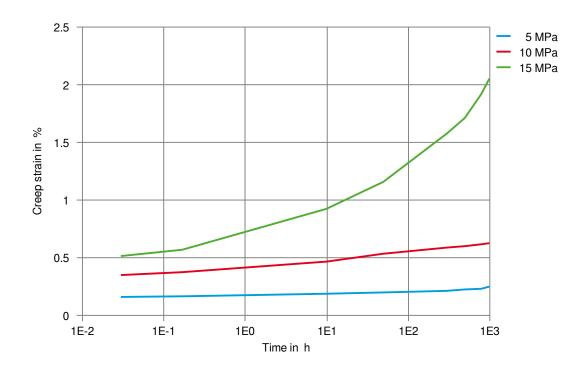
Printed: 2025-05-30 Page: 7 of 10





**TECNOPRENE®** 

Creep strain-time 90°C



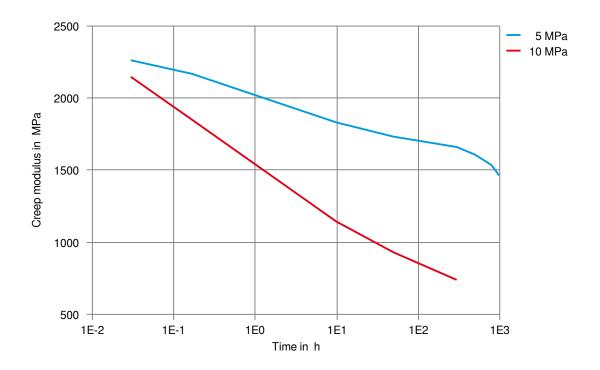
Printed: 2025-05-30 Page: 8 of 10





**TECNOPRENE®** 

Creep modulus-time 120°C



Printed: 2025-05-30 Page: 9 of 10

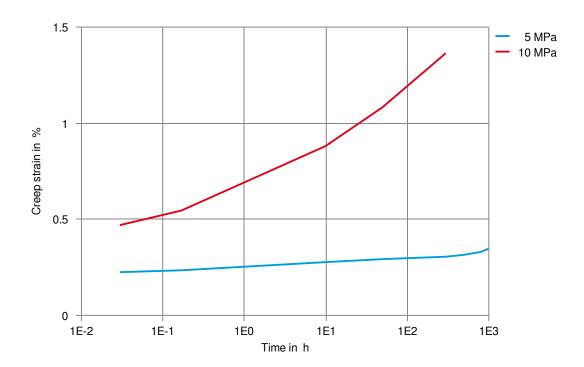
(+) 18816996168 Ponciplastics.com



## TECNOPRENE® AK6HI

**TECNOPRENE®** 

Creep strain-time 120°C



Printed: 2025-05-30 Page: 10 of 10

Revised: 2025-04-21 Source: Celanese Materials Database

NOTICE TO USERS: Values shown are based on testing of laboratory test specimens and represent data that fall within the standard range of properties for natural material. These values alone do not represent a sufficient basis for any part design and are not intended for use in establishing maximum, minimum, or ranges of values for specification purposes. Colourants or other additives may cause significant variations in data values. Properties of moulded parts can be influenced by a wide variety of factors including, but not limited to, material selection, additives, part design, processing conditions and environmental exposure. Other than those products expressly identified as medical grade (including by MT® product designation or otherwise), Celanese's products are not intended for use in medical or dental implants. Regardless of any such product designation, any determination of the suitability of a particular material and part design for any use contemplated by the users and the manner of such use is the sole responsibility of the users, who must assure themselves that the material as subsequently processed meets the needs of their particular product or use. To the best of our knowledge, the information contained in this publication is accurate; however, we do not assume any liability whatsoever for the accuracy and completeness of such information. The information contained in this publication should not be construed as a promise or guarantee of specific properties of our products. It is the sole responsibility of the users to investigate whether any existing patents are infringed by the use of the materials mentioned in this publication. Moreover, there is a need to reduce human exposure to many materials to the lowest practical limits in view of possible adverse effects. To the extent that any hazards may have been mentioned in this publication, we neither suggest nor guarantee that such hazards are the only ones that exist. We recommend that persons intending to rely on any recommendation or to use any e

© 2025 Celanese or its affiliates. All rights reserved. Celanese®, registered C-ball design and all other trademarks identified herein with ®, TM, SM, unless otherwise noted, are trademarks of Celanese or its affiliates. Fortron is a registered trademark of Fortron Industries LLC.